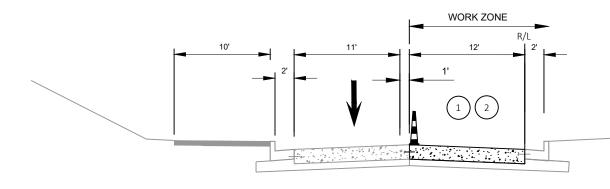
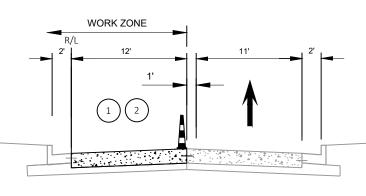


STAGE A TYPICAL SECTION STH 22 STH 54/49

- LANE CLOSURE SHOWN, PLACE TRAFFIC CONTROL DRUMS OUTSIDE OF SHOULDER WHILE LANE IS OPEN TO TRAFFIC
- TRAFFIC CONTROL DRUMS TO REMAIN ON WORK ZONE SIDE OF LANE LINE EXCEPT FOR WHEN ADJACENT PAVEMENT PATCH IS BEING REMOVED AND POURED BACK THEN CAN BE MOVED OVER LANE LINE AND RETURNED ONCE CONCRETE PAVEMENT IS COMPLETE.



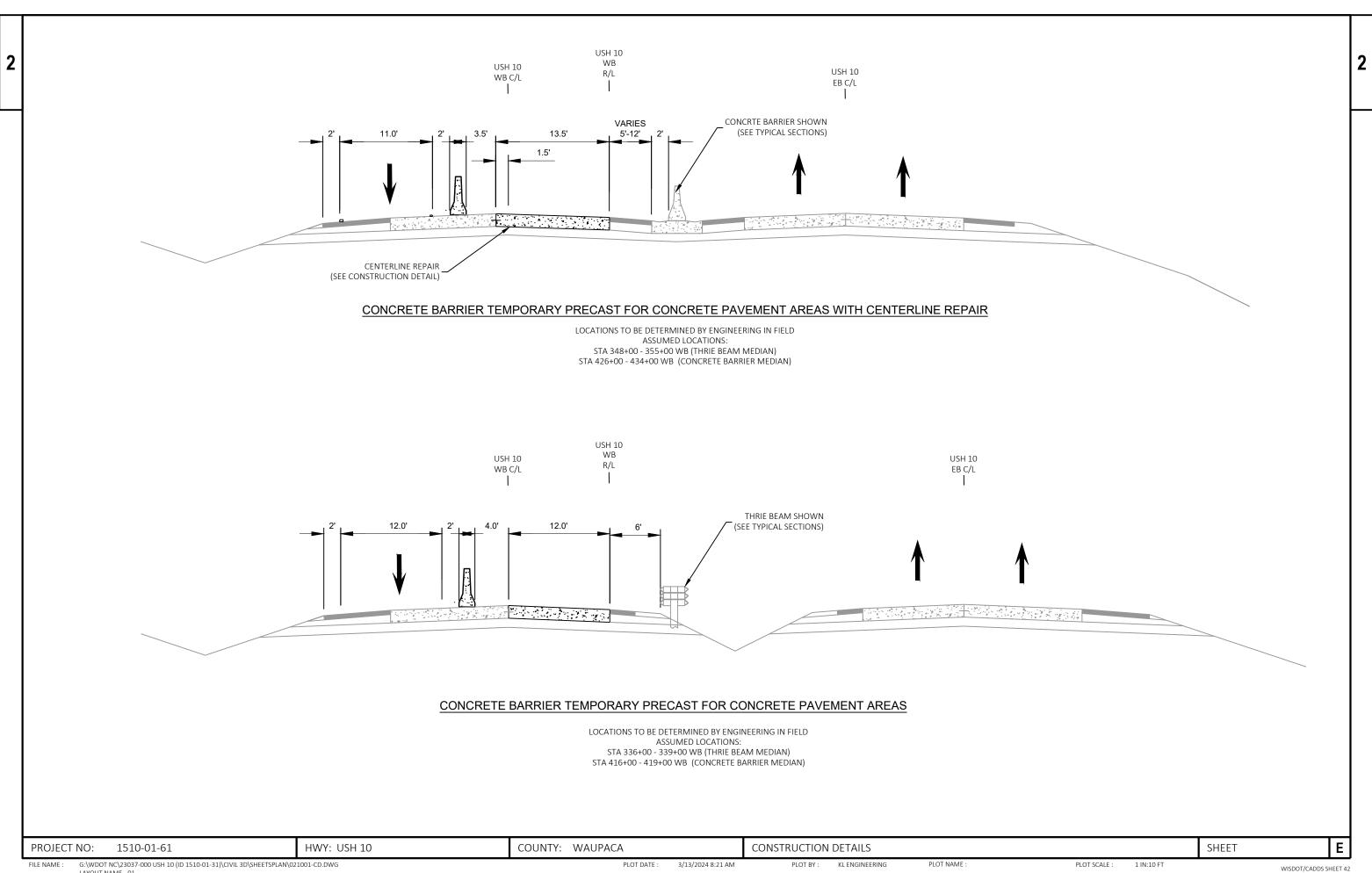


STAGE B TYPICAL SECTION STH 22 STH 54/49

- LANE CLOSURE SHOWN, PLACE TRAFFIC CONTROL DRUMS OUTSIDE OF SHOULDER WHILE LANE IS OPEN TO TRAFFIC
- TRAFFIC CONTROL DRUMS TO REMAIN ON WORK ZONE SIDE OF LANE LINE EXCEPT FOR WHEN ADJACENT PAVEMENT PATCH IS BEING REMOVED AND POURED BACK THEN CAN BE MOVED OVER LANE LINE AND RETURNED ONCE CONCRETE PAVEMENT IS COMPLETE.

PROJECT NO: 1510-01-61 HWY: USH 10 COUNTY: WAUPACA TRAFFIC CONTROL - TYPICAL SECTION SHEET

Ε



LAYOUT NAME - 01